

Artemis Wheelie Bin Cover







The Wybone Artemis has been designed to offer a more hygienic street litter collection, with a chute to prevent against odours, and a foot pedal option to minimise contact.

Technical Information

- Sloped lid to deter standing rain water or debris.
- No return chute to hide unsightly waste collections.
- Foot pedal option available to remove any contact with the unit
- Self locking slam lock door.
- Premium quality galvanised steel, powder coated in RAL 9005 Black as standard.
- A selection of waste stream artwork is available.



All of our products come with a 1 year parts and labour guarantee as standard.



Our Galvanised steel products feature a 10 year anti-perforation warranty as standard. This guarantees the surface of our products from rusting through completely.

Construction

Hot dipped coated galvanised material to BSEN10346 grade DX51D+Z275 offering outstanding corrosion resistance and rust protection.

Hot dipped galvanised thick laser cut base plate with 4 holes for ground fixing.

Double hinged door using twin ball bearing hinge.

Surface Finish

Electrostatically primed and powder coated and oven cured.

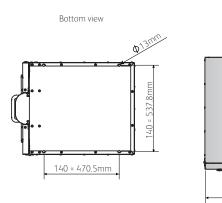
Standard Features

Self locking door using stainless steel slam lock, fixed with high tensile anti-tamper torx bolts.

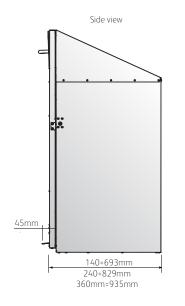
10 Year Anti Perforation Warranty.

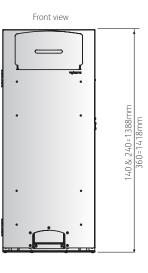
1 Year Parts & Labour Guarantee.

Sizes to suit wheelie bin capacities of 140 litres, 240 litres or 360 litres.



Ground fixing hole positions





Top view

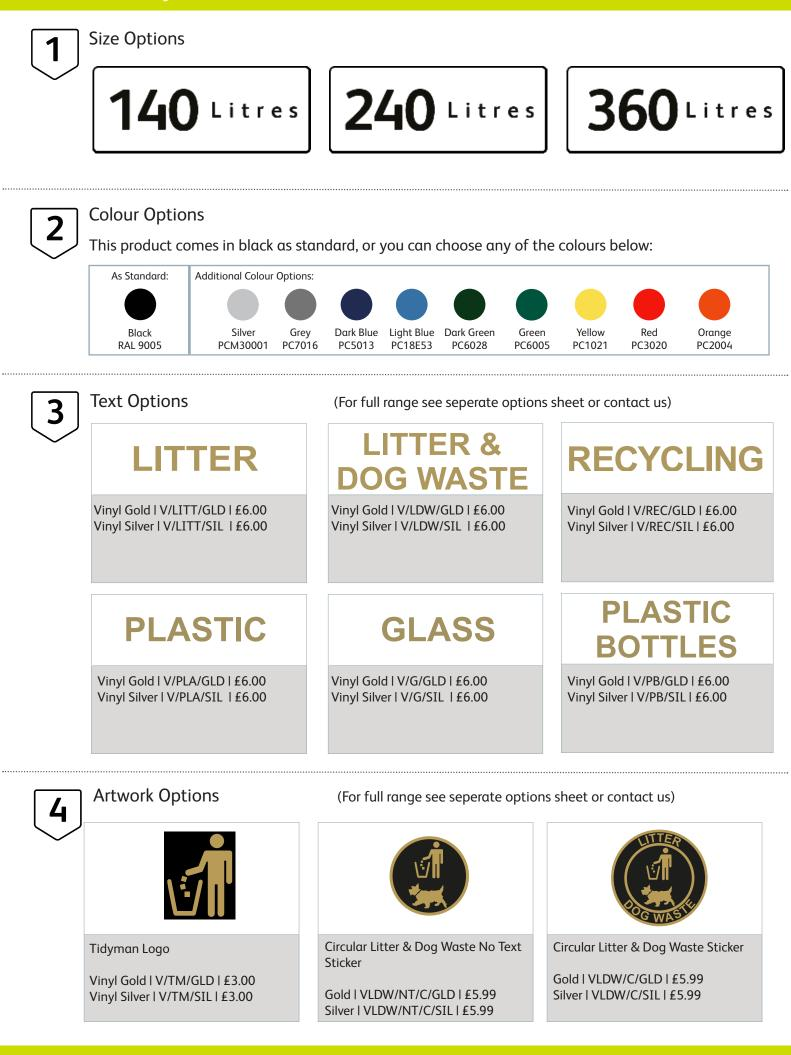
140=574mm

240=672mm

360mm=726mm

For more information and to see the full range, visit wybone.co.uk

How to Order your Artemis Wheelie Bin Cover



For bespoke requirements send an email to sales@wybone.co.uk

How to Order your Artemis Wheelie Bin Cover



A3 General Waste Artwork

A3 Vinyl Sticker | VR/GW | £25.00 A3 Perspex Plates | PPR/GW | £40.00



A3 Food Waste Artwork

A3 Vinyl Sticker | VR/FW | £25.00 A3 Perspex Plates | PPR/FW | £40.00



A3 Mixed Recycling Artwork

A3 Vinyl Sticker | VR/MR2 | 25.00 A3 Perspex Plates | PPR/MR2 | ₤40.00



A3 Mixed Glass Artwork

A3 Vinyl Sticker | VR/MG | £25.00 A3 Perspex Plates | PPR/MG | £40.00



A3 Cans & Plastic Bottles Artwork

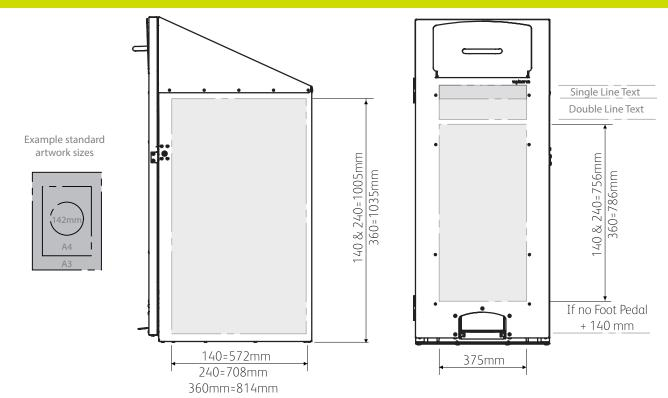
A3 Vinyl Sticker | VR/CPB | £25.00 A3 Perspex Plates | PPR/CPB | £40.00



Contact us directly for a quotation.

Call: 01226 744010 Email: hello@wybone.co.uk

Artemis Customisation Dimensions



Use this page to plan your customisation options

How to Order your Artemis Wheelie Bin Cover



Optional Extra



Foot Pedal /FP | £49.99

Foot pedal to allow chute to be operated hands free.



Vinyl Banding Gold | Band/GLD | £12.00 per band Silver | Band/SIL | £12.00 per band

Vinyl banding around the circumference of the bin.




Clip Frame A4 PF/CA4 | ₤16.99 each A3 PF/CA3 | ₤21.99 each

Advertising clip fram to the front of the bin with a polycarbonate pocket to protect artwork.


Fixing Options

b



RAWL Bolts BTGRL25 | £17.99

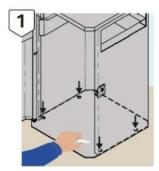
Set of 4 bolts for ground fixing with a pre-drilled base. The ground is drilled in the same arrangement as the fixing holes in the base of the bin. Bolts are placed in position and tightened to secure in the ground.



Internal Concrete Base SLAB/F | POA

A cement horseshoe around the inside of the bin. This provides a concealed way to weigh the unit down and prevent it from being moved easily.

How to fit your Artemis Wheelie Bin Cover



Position the bin with the door facing in the correct direction on flat ground without obstruction.

Use chalk to mark through the fixing holes onto the ground below.

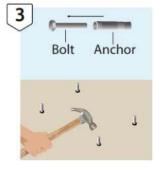


Remove the bin and mark the ground with a cross where the four hole positions are.

Drill 16mm holes in the 4 marked positions to a depth of 100mm or long enough to accommodate the bolt length.

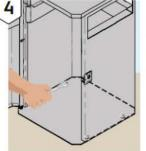
Remove any debris from the holes.

Use a spanner or socket to tighten the bolts and their washers. Tightening the bolts will fan out the bolt sheath in the hole holding the bolt secure. Replace the liner and shut the door.



Remove bolt from Anchor.

Fit Anchors into the holes and use a hammer to drive the anchors in.



For further information on fitting please visit our website or look for official RAWL documentation

Take a look at our other products at www.wybone.co.uk

wybone

Call: 01226 744010 Email: sales@wybone.co.uk Buy online: www.wybone.co.uk



Equipped with a no return chute hopper, the Artemis is an excellent option for collecting unsightly waste, such as food waste, compostable products, or even dog waste



The unit features a completely sloped top, with no flat areas, this reduces flyaway rubbish and encourages waste to be placed into the unit



We've used the latest manufacturing techniques and state of the art machinery to reduce emissions and produce a litter bin that offers a small carbon footprint and is as ecologically friendly as possible.



The handle is manufactured from stainless steel; an easy clean metal which does not support bacteria growth.



capacities to fit from 120 litre wheelie bins to a sizeable 360 litres - ideal for light to heavy usage areas.



Our newly designed foot pedal operated chute is ideal for keeping contact to a minimum as there is no need for the public to have to touch it with their hands.

For more information and to see the full range, visit wybone.co.uk